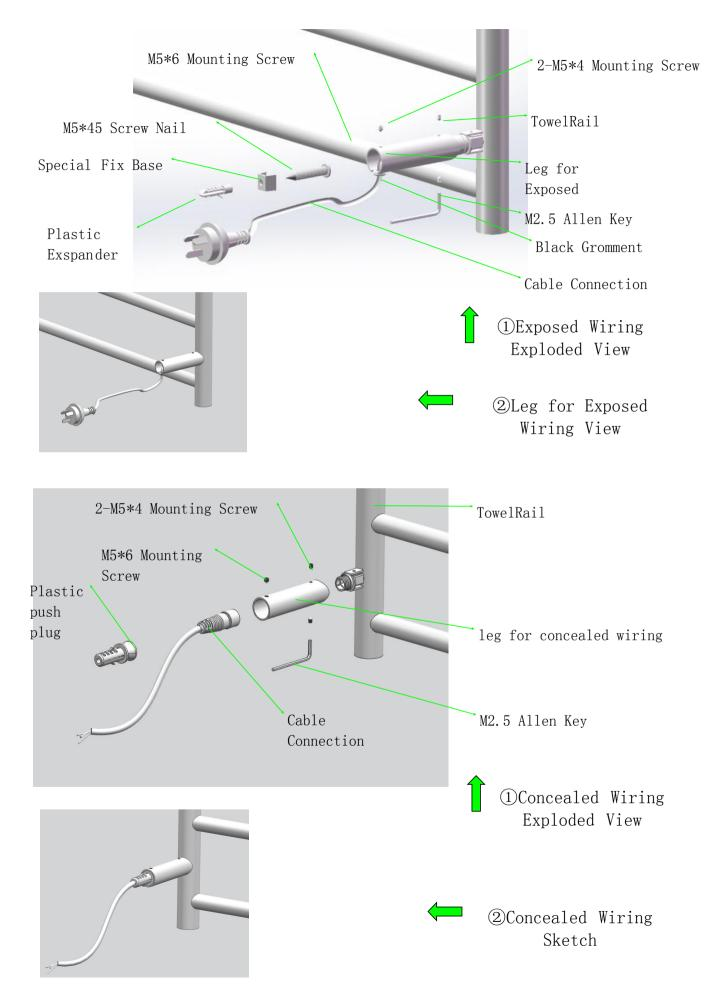
Installation instruction



One of the second secon




②Mark the desired spot according to the rail dimension , drill holes and install the plastic expanders.



③Insert 3 fix bases and 1 special fix base into wall with mounting screw.



(4)Connect the assembled rail with the fix bases and special fix base in the wall.



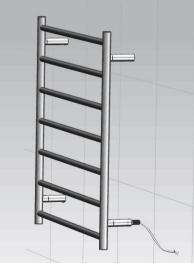
⑤Tighten four legs with M5*6 Mounting Screw.



①Left Handed Concealed Wiring



②Left Handed Exposed Wiring



③Right
Handed
Concealed
Wiring

